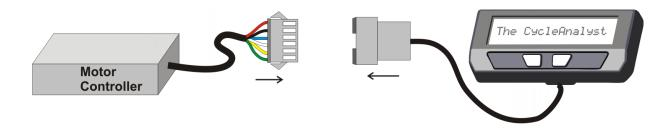


T 604-569-0902



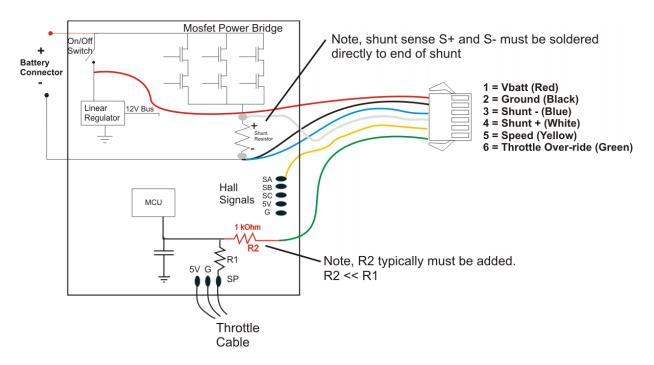
E info@ebikes.ca

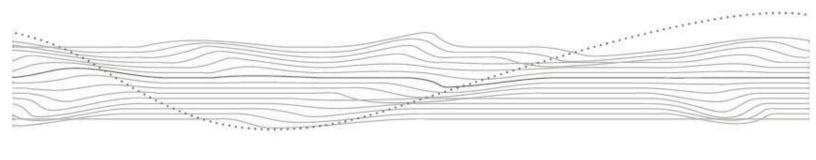
# Guide for adding Version3 Compatible Cycle Analyst Plugs to Golden Island Ebike Motor Controllers



Prepared by Mark Stephens and Justin Lemire-Elmore April 4<sup>th</sup> 2013

## Basic Schematic of CA-DP Tap Points:






T 604-569-0902 E info@ebikes.ca



#### Direct Plug Cycle Analyst Tap Points on Internal Magic Pie Controller





T 604-569-0902 E info@ebikes.ca



#### Direct Plug Cycle Analyst Tap Points External Golden Controller










Finished External Controller with additional CA-DP plug





T 604-569-0902

E info@ebikes.ca

### Direct Plug Cycle Analyst Tap Example on Wiring Harness Only











Finished controller example has both internally wired CA-DP plug through the casing, and also an externally wired CA-DP plug from the harness connections.